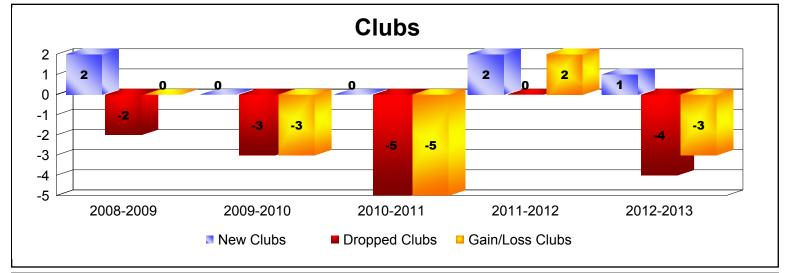
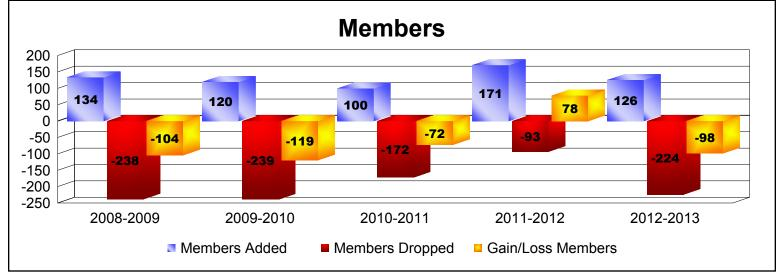
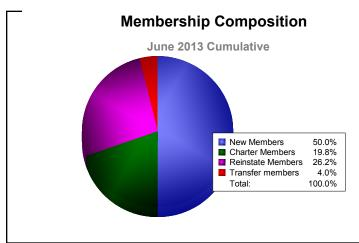
District 118 K

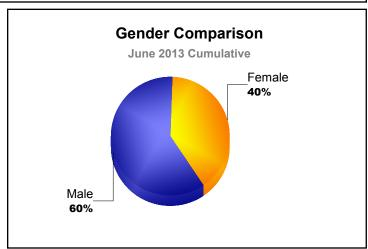
As of June 2013 Cumulative

Year	New Clubs	Dropped Clubs	Gain/ Loss Clubs	New Members	Charter Members	Reinstate Members	Transfer Members	Total Member Added	Total Members Dropped	Gain/ Loss Members
2008-2009	2	-2	0	79	48	4	3	134	-238	-104
2009-2010	0	-3	-3	92	5	15	8	120	-239	-119
2010-2011	0	-5	-5	89	0	2	9	100	-172	-72
2011-2012	2	0	2	84	55	27	5	171	-93	78
2012-2013	1	-4	-3	63	25	33	5	126	-224	-98
Average	1	-3	-2	81	27	16	6	130	-193	-63









MBR0065 Page 1 of 1 9/12/2013 11:17:32AM